

## What's new in Drupal 6

#### Gábor Hojtsy





# Introduction

### What is Drupal?

Content Management System



file uploads revisions menus

security user profiles

blocks performance modules Search engine-friendly urls user management administration panels localization error reporting rss taxonomy blogging comments forums multi-site installations event logging community authoring ajax search free tagging feed aggregation contact form help system roles and permissions statistics tracking polls

Figure credits: Angela Byron

### What is Drupal?



Content Management Framework

xml-rpc file api jquery

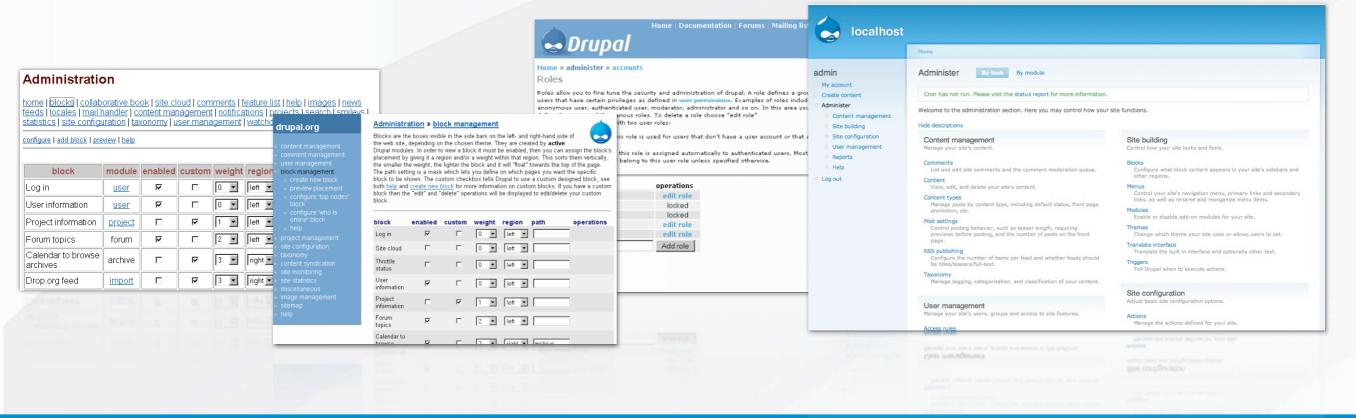
database abstraction layer form api file api session management node system url routing theme system string handling filter system content versioning installation profiles access control translatable output user system caching date/time handling unicode support mail handling image manipulation installation system hook system menu system module system user authentication themable output

Figure credits: Angela Byron

# Work of more then 7 years

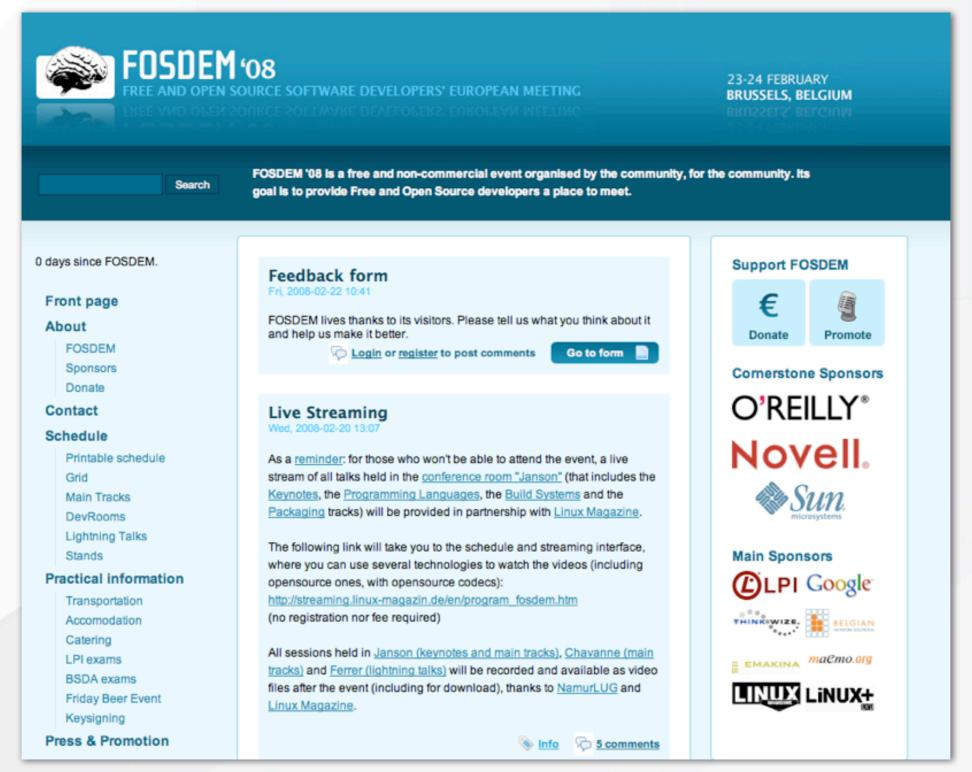


- January 15, 2001: Drupal 1.0
- June 15, 2002: Drupal 4.0
- In the meantime: 4.1 to 4.7
- January 15, 2007: Drupal 5.0
- February 13, 2008: Drupal 6.0



### Maybe you have seen it...







# Drupal 6

### New installer experience



- "Garland" themed
- Task list to guide the user
- Fully localizable
- Site configuration screen
- Password strength checker built-in
- Automatic time zone detection
- Better API for install profiles







#### ▶ Choose language

Verify requirements

Set up database

Install site

Configure site

Finished

#### Choose language

- Install Drupal in English
- Learn how to install Drupal in other languages



### Multilanguage features



- Automated interface translation import
- Browser, user setting, path and domain based selection
- Content translation to multiple languages
- Language dependent path aliases
- Built-in support for right to left presentation

#### Üdvözlet a frissen telepített Drupal ala

A telepítés befejezéséhez és a használat megkezdéséhez

#### 1. A webhely beállítása

Belépés után az adminisztrációs részből érhető el a v

#### 2. További funkciók bekapcsolása

Következő lépésként érdemes áttekinteni a modulok Továbbiak a Drupal modulok letöltése oldalon találha

#### 3. A megjelenés megváltoztatása

A webhely kinézetének megváltoztatását a smink be választható, de újat is le lehet tölteni a Drupal smink

#### 4. Tartalom feltöltése

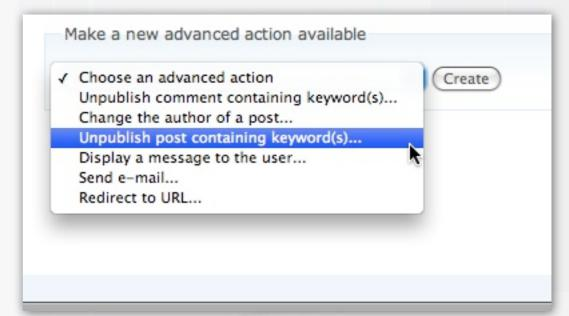
Végül megkezdhető a tartalmak beküldése. Ez az üzi eltűnik.

Az ismerkedést javasolt az adminisztráció menü alapos á lehetőség felfedezésével kezdeni. Ebben a Drupal beépíte felkeresni a magyar nyelvű vagy az angol nyelvű Drupal levelezési listákon és fórumon érdemes feltenni.

### Actions and triggers



- Point and click programming
- Execute certain actions on configured events
- Advanced actions have settings to customize what happens
- Act on content,
   comment, user ...
   changes





#### OpenID authentication



- A free and easy way to use a single digital identity across the Internet
- Replaces drupal.module's custom solution
- Allows registration and login
- Tie multiple OpenIDs to an account
- Over a quarter of a billion
   OpenIDs already in use

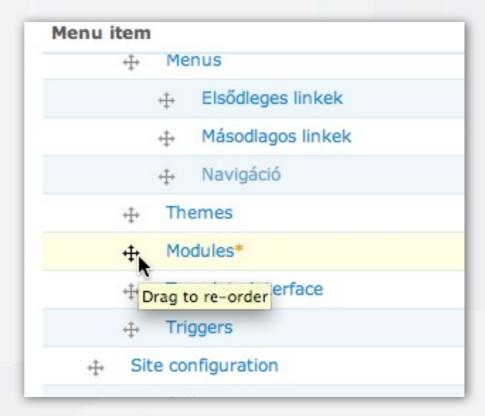


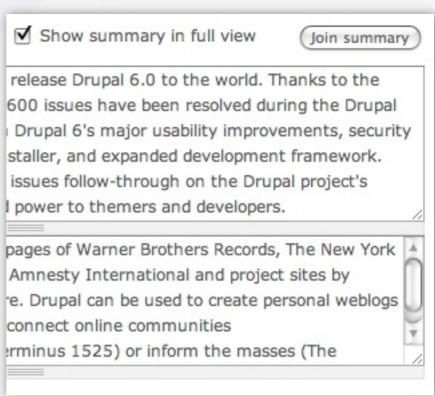


#### Easier to administer

acquia

- Drag and drop reordering
- Sticky table headers
- Dynamic poll management
- Rethought vocabulary creation interface
- Simpler teaser and summary handling
- Custom date formats
- Easier path alias management







- Sit	e configuration	✓
+	Actions	✓
+‡+	Administration theme	$\checkmark$
+	Clean URLs	$\checkmark$
+‡+	Date and time	$\checkmark$
+‡+	Error reporting	⋖
<del>+</del>	File system	⋖
++	Image toolkit	⋖
<b>+</b>	Input formats	⋖
+	Languages	$\checkmark$
<b>†</b>	Logging and alerts	$\checkmark$
	+ Database logging	$\checkmark$
<b>‡</b>	Performance	$\checkmark$
+	Site information	<b>♂</b>
+	Site maintenance	Video
⊕ Us	er management	<b>✓</b>



$-\!\!\!\!\!\!\!\!\!\!\!\!\!\!\!\!\!\!\!\!\!\!\!\!\!\!\!\!\!\!\!\!\!\!\!\!$	Menu settings			
Body	Body: *			
$-  \triangleright$	Input format			
$-\triangleright$	Revision information			
— Þ	Comment settings	×		
<b>-</b> ⊳	Authoring information	Video.		

### Better for your users



- Granular permissions
- Dynamic signatures
- Multiple content types in forums
- Anonymous details remembered

Password strength

checking



Password:				
••••	Password strength: Low			
Confirm password:				
••••	Passwords match: Yes			
It is recommended to choose a password that contains at least six characters. It should include numbers, punctuation, and both upper and lowercase letters.				
	ord, enter the new password in both fields.			

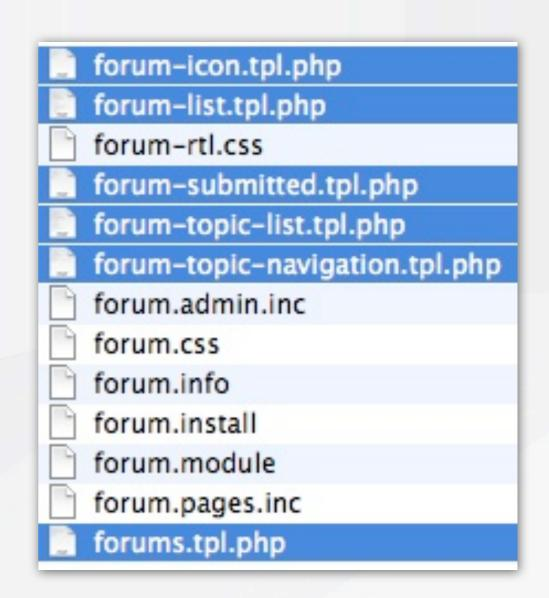


password or wish to receive certain news or notifications by e-mail.	
Password:	
Confirm password:	
To change the current user password, enter the new password in both fields.	
Status:	
○ Blocked	
Active	Video.

#### Easier to customize themes



- .info files instead of complex PHP code
- More .tpl.php files
- Documentation!
- Preprocessing separated from themes
- Modules easily hook in
- Latest jQuery (1.2.3)
- Better color.module integration



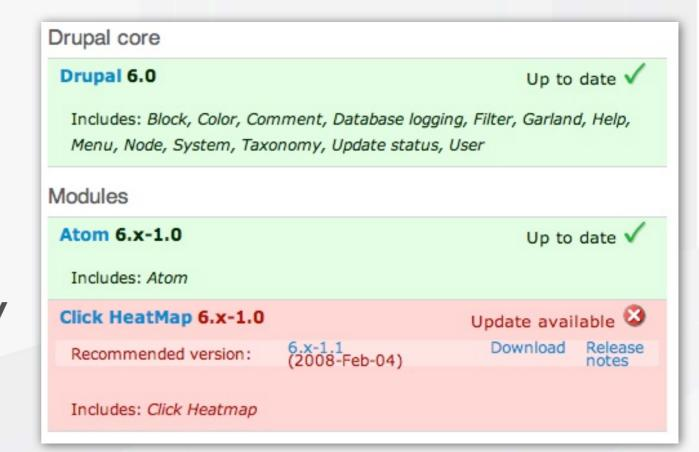


```
<?php
// $Id: forums.tpl.php,v 1.4 2007/08/07 08:39:35 goba Exp $
/**
 * @file forums.tpl.php
 * Default theme implementation to display a forum which may contain forum
 * containers as well as forum topics.
 * Variables available:
 * - $links: An array of links that allow a user to post new forum topics.
     It may also contain a string telling a user they must log in in order
   to post.
 * - $forums: The forums to display (as processed by forum-list.tpl.php)
 * - $topics: The topics to display (as processed by forum-topic-list.tpl.php)
 * - $forums_defined: A flag to indicate that the forums are configured.
 * @see template_preprocess_forums()
 * @see theme_forums()
 */
?>
<?php if ($forums_defined): ?>
<div id="forum">
  <?php print theme('links', $links); ?>
 <?php print $forums; ?>
  <?php print $topics; ?>
</div>
<?php endif; ?>
```

#### Update status module



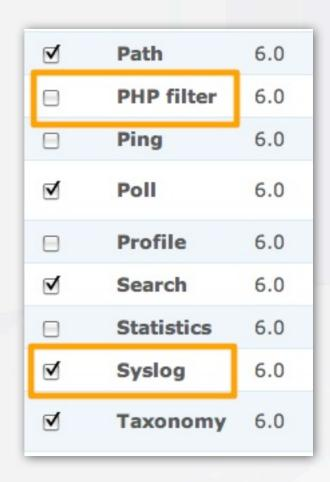
- Update notification for modules and themes
- Informs about bugfixes and security updates
- Works with CVS checkouts (with cvs\_deploy.module)



#### acqu

#### Easier to manage

- Database or system level logging
- PHP format module separated
- Command line scripting with drupal.sh
- Better compatibility with reverse proxies
- Batched tasks made easy
- Files are associated with users



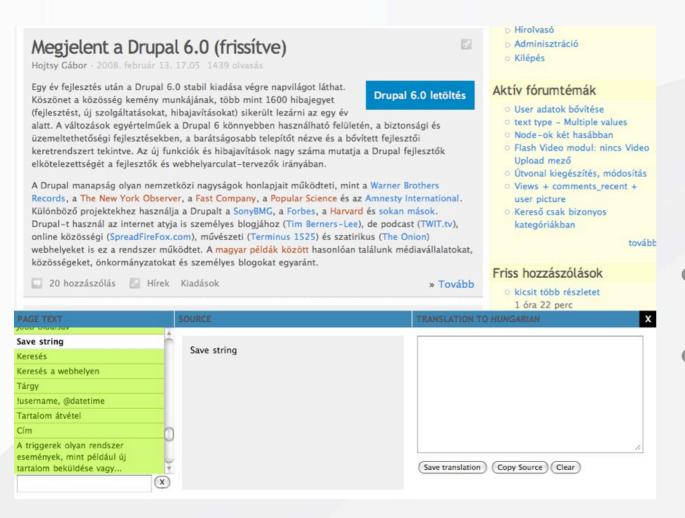


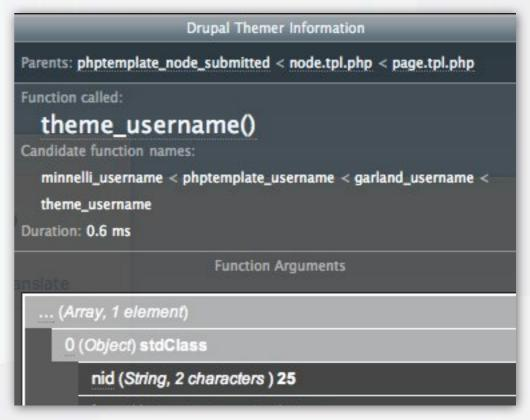
# Contributed modules

### Modules made possible



- Theme developer module
- Firebug for Drupal 6



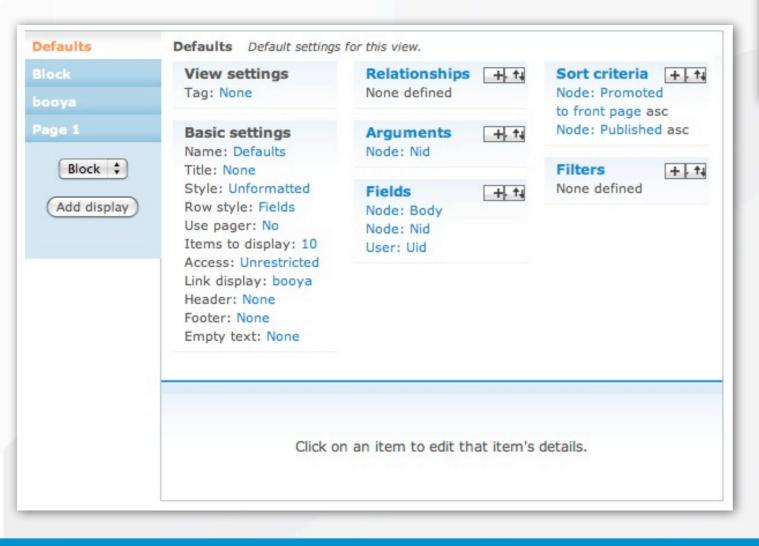


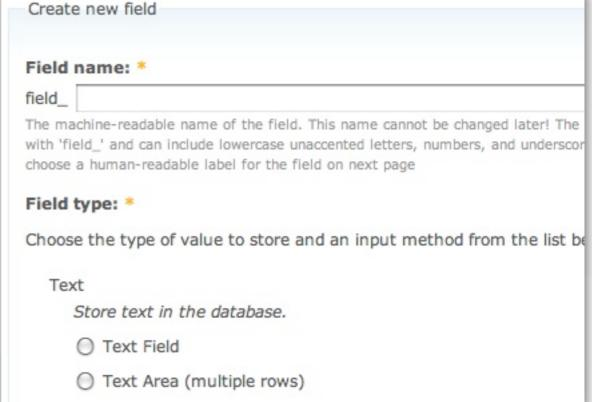
- Localization client module
- Easy on-page localization

#### Modules in the works



- CCK (Content Construction Kit)
- Uses the new interface elements





- Views 2
- Rethought UI
- Rewritten internals

#### acquia

### Active porting in progress

Number based on modules tagged PRUPAL-6--1 on 22 Feb. 2008

- 193 modules already ported (CVS data)
- Status of modules being worked on http://groups.drupal.org/node/5036
- Documentation for porting <u>http://drupal.org/update/modules</u> <u>http://drupal.org/update/themes</u>
- Coder module simplifies updates http://drupal.org/project/coder
- Schema module generates schema arrays http://drupal.org/project/schema



# Get Drupal 6

http://drupal.org/drupal-6.0



# Thanks! Questions?